Boss Cabins Big Space 16



TECHNICAL DETAILS

ATTRIBUTE	MEASUREMENT
→ Net Weight:	2000kg
→ Diesel Tank:	58 litres
→ Fresh Water:	25 litres
→ Waste Capacity:	25 litres
→ Toilet Capacity:	225 litres
→ Drinking Water:	25 litres
→ Unit Length:	4.80 metres
→ Unit Width:	2.30 metres
→ Unit Height:	2.37 metres
→ Towing Length:	5.88 metres
→ Towing Height:	2.72 metres

BOOK A DEMO

The Big Space 16 is available for demo. You can book your demo by phone, email or through our website.

Demos typically last around 30–40 minutes where one of our experienced staff will go through all the key features of the Big Space 16. We will also be happy to discuss finance options and demonstrate why the Big Space 16 has the best Return on Investment in the market today.

Call today: 0845 180 1616 Book online: www.bosscabins.co.uk

PRODUCT RANGE:

- → A fully VCA compliant range of products.
- → A complete range of products that can be fitted with either a tow ball or pin & eye coupling.
- → A complete range available with 12V environmentally friendly Eco+ & Hybrid specifications.

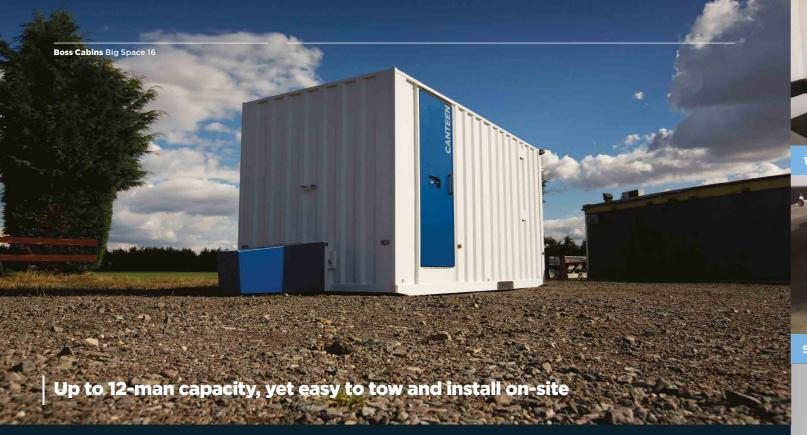
CONTACT US

Boss Cabins Ltd BCS House, Pinfold Road Bourne, Lincolnshire PE10 9HT

Tel. +44(0) 845 180 1616

info@bosscabins.co.uk www.bosscabins.co.uk





Designed to maximise your return on investment.

Design is at the core of our 16-foot road towable welfare unit. The single axle design makes it easy to transport and meets all of the HSE welfare on-site standards. Power is provided by the integrated silenced 7KVA diesel generator which supplies two electrical specifications, Eco+ and Hybrid.

THE BIG SPACE 16 IS DESIGNED TO:

- → Meet the large capacity welfare requirements of the construction industry.
- → Be compact, robust and easy to maintain and service
- → Meet different site requirements and those of the HSE
- Defined canteen, rest area, office and storage sections which combine into 2 layouts.

HYBRID

SPEC WITH THE ADDITION OF:

Integrated inverter

Smart monitor

2KW Webasto air heater

Power On Demand (P.O.D.)

LAYOUT OPTIONS:

- 1: 6 Man Canteen/4 Man Office
- 2: 12 Man Canteen

ECO+

INCLUDED WITH THESE MODELS: ALL THE FEATURES OF THE ECO+

- Toilet with skylight and hotwash
- → Generator/Drying room
- → 7KVA Generator→ 12V LED lighting
- → I2V LED lighting
- → 12V Power outlet
- → Battery load shedder
- → Remote stop/start
- → Plinth heater
- → 240V sockets
- → Isolation switch

OPTIONS

- → Stainless Steel Construction with 25 year anti corrosion guarantee
- → Boss Shadow Telemetry
- → Lifting pack
- → LED lighting Pack

INCLUDED FREE OF CHARGE:

- → Free 'Chip Guard' coating to all cabins prior to painting.
- → Free bespoke paint finish on all orders.
- → Free 'Ram Guards' supplied with all cabins, to allow safe working practices when in the field.

AFTERSALES:

- → Dedicated Aftersales/Warranty Department.
- Annual Safety Inspection Designed to ensure the safe operation of all makes of mobile welfare cabins, making sure you stay safe and within the law.
- Buying a Boss Cabins Welfare Unit is only the start of the journey. Our dedicated aftersales team and market leading warranty means we are here if you need additional support for any of your Boss Cabins purchases.

GREENER, QUIETER & CLEANER

OUR ECO+ AND HYBRID SYSTEM HAS BEEN DESIGNED TO:

- → Reduce emissions
- Extend generator service intervals
- Reduce fuel consumption
- → Increase lifespan
- → Lower running costs



I. Office Area

Spacious office area for 4 people (layout 1)

Interior image

Twelve man canteen layout (layout 2)

Interior Image

Underseat storage

1. Rotational Jockey Wheel

Allows for convenient storage

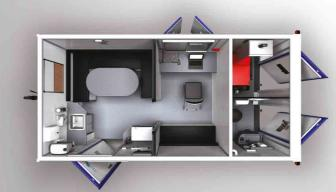
5. Failsafe Ram Props

Ensures safe working practices when in the field

6. Interior Image

Skylight: high-security fixed pane

LAYOUT 1: 6 MAN CANTEEN / 4 MAN OFFICE



OFFICE (layout 1)

Desk space for four people with storage shelves under, four double sockets, four office chairs


TOILET

Recirculating chemical toilet, sink with hotwash, high-security skylight, PIR LED light

GENERATOR / DRYING ROOM

Diesel generator, tubular heater, coat hooks

LAYOUT 2: 12 MAN WELFARE



CANTEEN

Bench seating to accommodate six or twelve people with dedicated storage inside, table, 2kw ceiling mounted heater, microwave, forearm sink with hotwash, towel and soap dispensers, window with security shutter



BOSS SHADOW TELEMETRY SYSTEM

Capable of being fitted to any make of welfare cabin in the market. Contact us for more information.

- → GPS Tracking
- → Movement alerts and theft alarm
 → Remote monitoring and shutdown
- Remote diagnostics and fuel level reading
- Tailored reporting

Call today: 0845 180 1616 Email: info@bosscabins.co.uk



www.redbox-power.co.uk

1000 HOUR SERVICE INTERVALS

The longest generator service intervals in the industry

- → Hatz 1B-40 engine (7.1 kw)
- → Meccalte S20W-110 alternator
- → Deep Sea 3110 Control System
- → Designed to:
 - → reduce service costs
 - → improve access
 - → lower noise emission
 - Control unit with full diagnostics screen

Remote control when used with Boss Shadow Telemetry System Exclusive supply agreement with Boss Cabins